Indian Summer Show Kreuth 2024

Patternbook

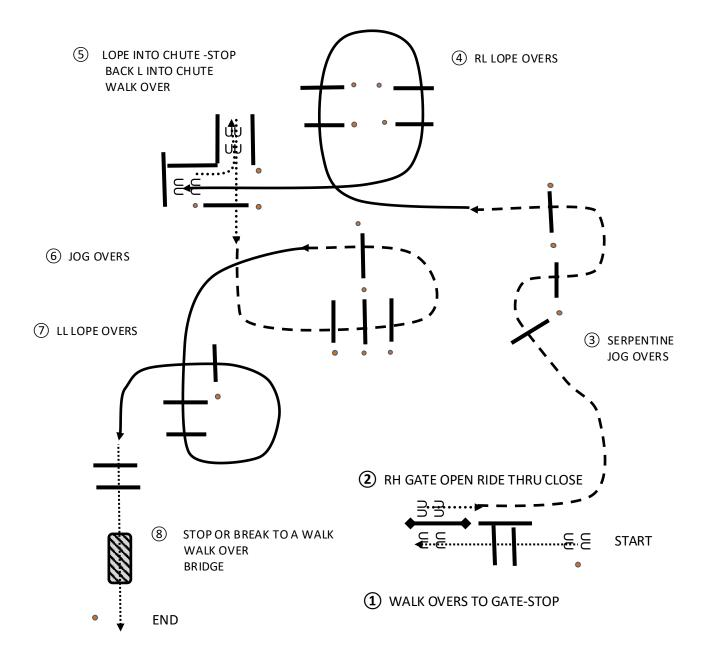




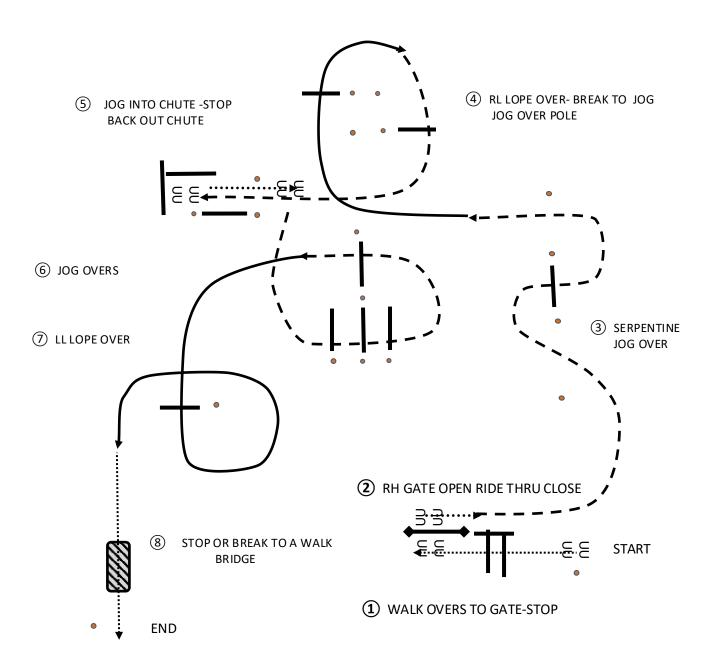
Patternbook

Reining				
8347 8348 9340 7340 6340 5340 N1100 N2930 N1400 N1500 N3200 N3100	VWB VWB VWB VWB NRHA NRHA NRHA NRHA NRHA NRHA	Novice Jugend Reining Jugend Reining Einsteiger Reining Amateur Reining Offen Reining Jackpot Reining Amateur/Youth Open Trophy Snaffle Bit / Hackamore 5 & Under Non Pro Trophy Intermediate Non Pro Youth 14-18 Youth 13 & Under	VWB-Pattern VWB-Pattern VWB-Pattern VWB-Pattern VWB-Pattern NRHA-Pattern NRHA-Pattern NRHA-Pattern NRHA-Pattern NRHA-Pattern NRHA-Pattern NRHA-Pattern	6 14 11 5
Ranch Ri	ding			
6430 7430 8430 9430 5430 9960	VWB VWB VWB VWB VWB	Offen Ranch Riding Amateur Ranch Riding Jugend Ranch Riding Einsteiger Ranch Riding Jackpot Ranch Riding Amateur/Y. Walk/Trot Ranch Riding	VWB-Pattern VWB-Pattern VWB-Pattern VWB-Pattern VWB-Pattern Seite	7 8 15 3 13 22
Jungpfer				
6840 6880 6890	VWB VWB VWB	Jungpferde Reining Jungpferde Trail Jungpferde Basis	VWB-Pattern VWB-Pattern VWB-Pattern	1 1 1
Trail				
5380 6380 6390 6810 7380 8387 8388 9380 9980 9991	VWB VWB VWB VWB VWB VWB VWB VWB VWB	Amateur/Youth Jackpot Trail Offen Trail Ranch Trail Trail in Hand Amateur Trail Novice Jugend Jugend Einsteiger Trail Walk/Trot Trail Lead Line Trail	Seite Seite Seite Seite Seite Seite Seite Seite	9 3 5 10 8 7 6 4 11 12
	VWB	alle Showmanships	Seite 13	3-16
Horsemanship				
	VWB	alle Horsemanships	Seite 17	7-21

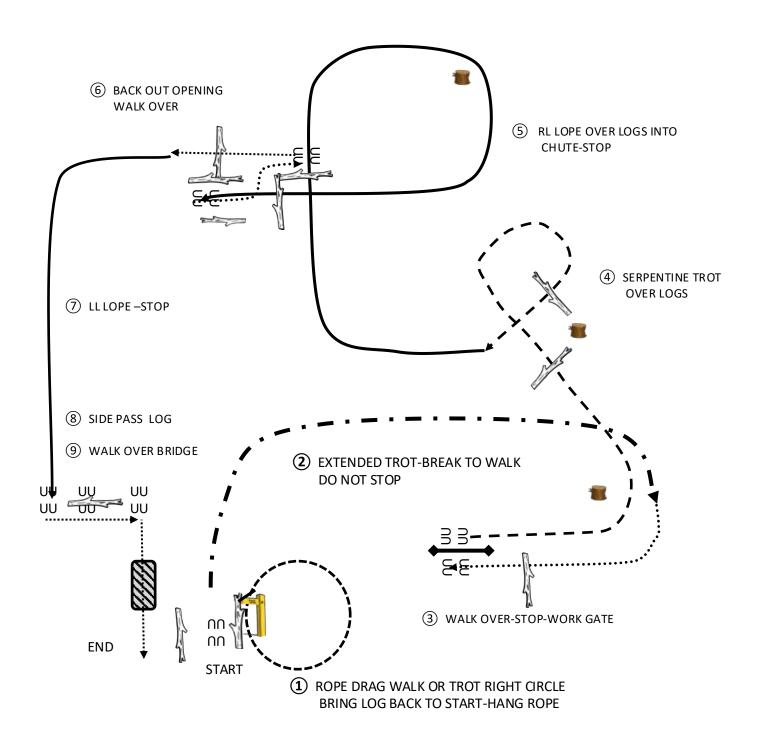
FRIDAY 20.9.2024#6380 VWB TRAIL ALL AGES



FRIDAY 20.9.2024 #9380 VWB EINSTEIGER TRAIL

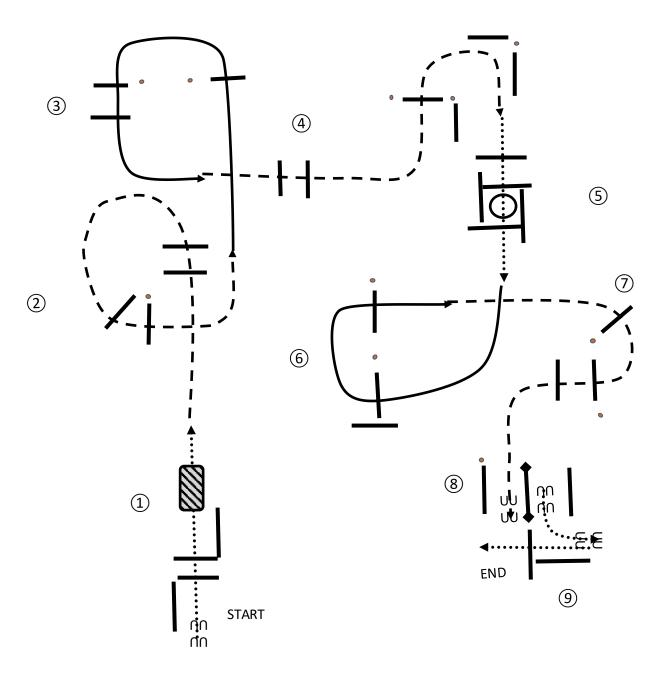


FRIDAY 20.9.2024#6390 VWB OPEN RANCH TRAIL



SATURDAY 21.9.2024

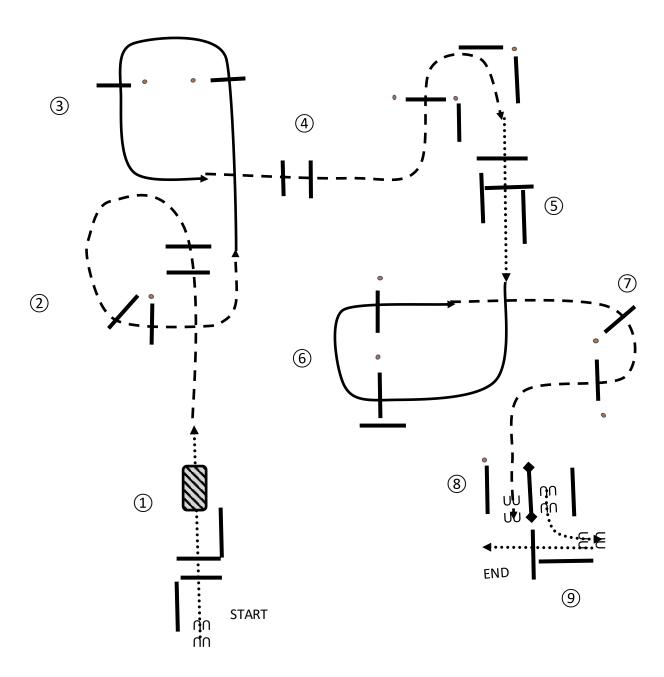
#8388 VWB YOUTH TRAIL



- 1 WALK OVERS BRIDGE
- 2 JOG OVERS
- 3 LL LOPE OVER POLES
- 4 BREAK TO A JOG-JOG OVER POLES
- 5 BREAK TO THE WALK OR STOP-WALK OVER POLES- 360 RIGHT OR LEFT-WALK OVER POLE
- 6 RL LOPE OVER POLES
- 7 SERPENTINE JOG OVERS TO GATE
- 8 STOP-LH GATE OPEN RIDE THROUGH CLOSE
- 9 BACK L-WALK OVERS POLE TO END PATTERN

SATURDAY 21.9.2024

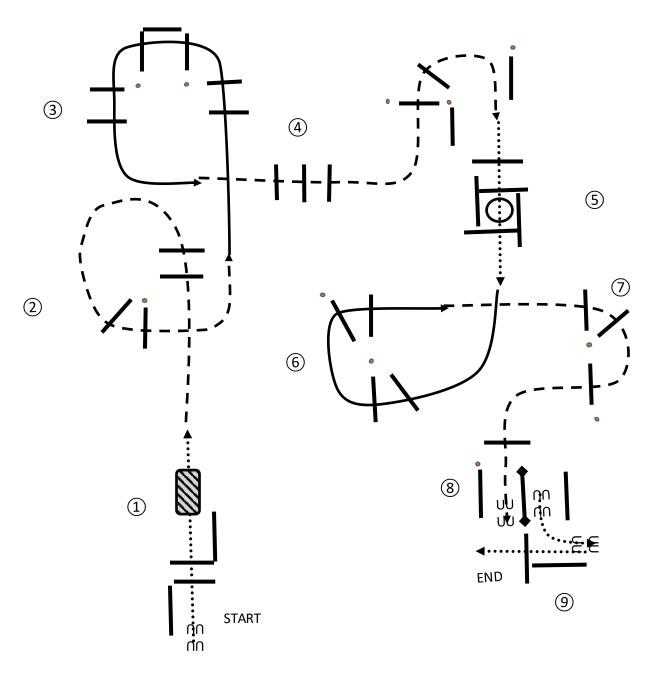
#8387 VWB NOVICE JUGEND TRAIL



- 1 WALK OVERS BRIDGE
- 2 JOG OVERS
- 3 LL LOPE OVER POLES
- 4 BREAK TO A JOG-JOG OVER POLES
- 5 BREAK TO THE WALK OR STOP-WALK OVER POLES
- 6 RL LOPE OVER POLES
- 7 SERPENTINE JOG OVERS TO GATE
- 8 STOP-LH GATE OPEN RIDE THROUGH CLOSE
- 9 BACK L-WALK OVER POLE TO END PATTERN

SATURDAY 21.9.2024

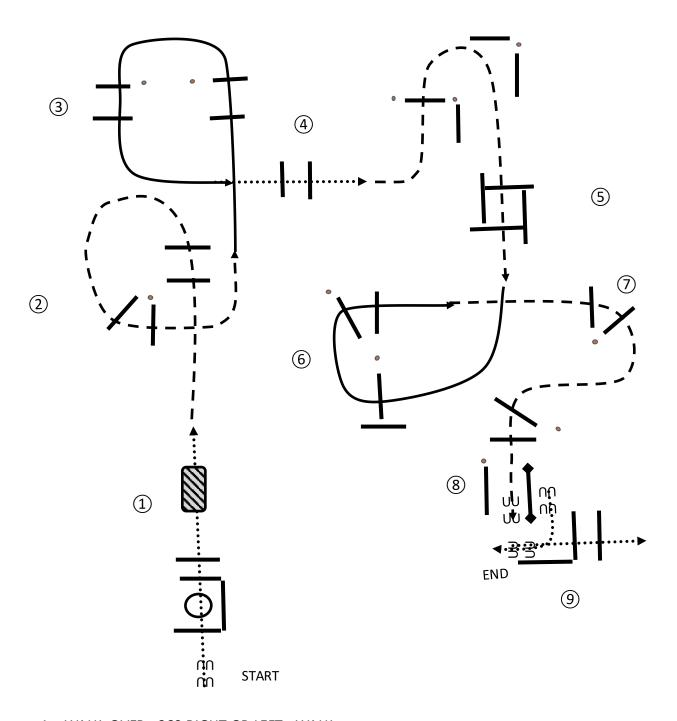
#7380 VWB AMATEUR TRAIL



- 1 WALK OVERS BRIDGE
- 2 JOG OVERS
- 3 LL LOPE OVER POLES
- 4 BREAK TO A JOG-JOG OVER POLES
- 5 BREAK TO THE WALK OR STOP-WALK OVER POLES- 360 RIGHT OR LEFT-WALK OVER POLE
- 6 RL LOPE OVER POLES
- 7 SERPENTINE JOG OVERS TO GATE
- 8 STOP-LH GATE OPEN RIDE THROUGH CLOSE
- 9 BACK L-WALK OVER POLE TO END PATTERN

SATURDAY 21.9.2024

#5380 VWB AMATER/YOUTH JACK-POT TRAIL

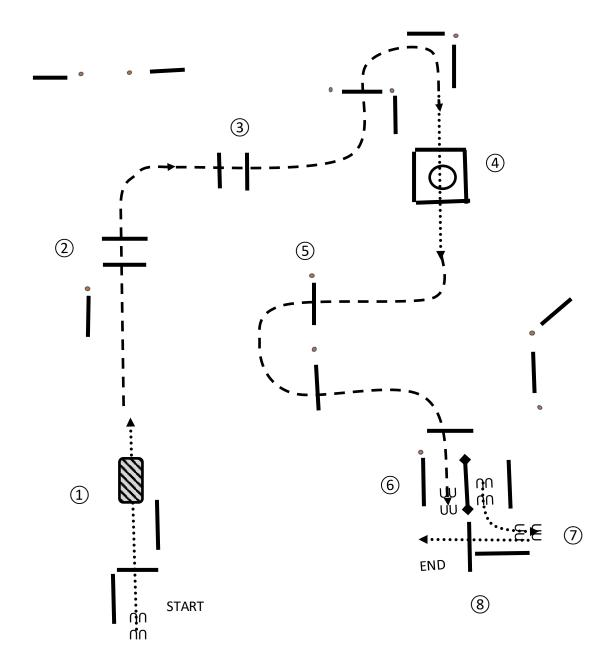


- 1 WALK OVER 360 RIGHT OR LEFT WALK OVERS BRIDGE
- 2 JOG OVERS
- 3 LL LOPE OVER POLES
- 4 BREAK TO THE WALK OR STOP WALK OVERS
- 5 JOG OVERS THROUGH BOX

- 6 RL LOPE OVERS
- 7 SERPENTINE JOG OVERS TO GATE
- 8 STOP-LH GATE OPEN RIDE THROUGH CLOSE
- 9 BACK L-WALK OVER POLES TO END PATTERN

SATURDAY 21.9.2024

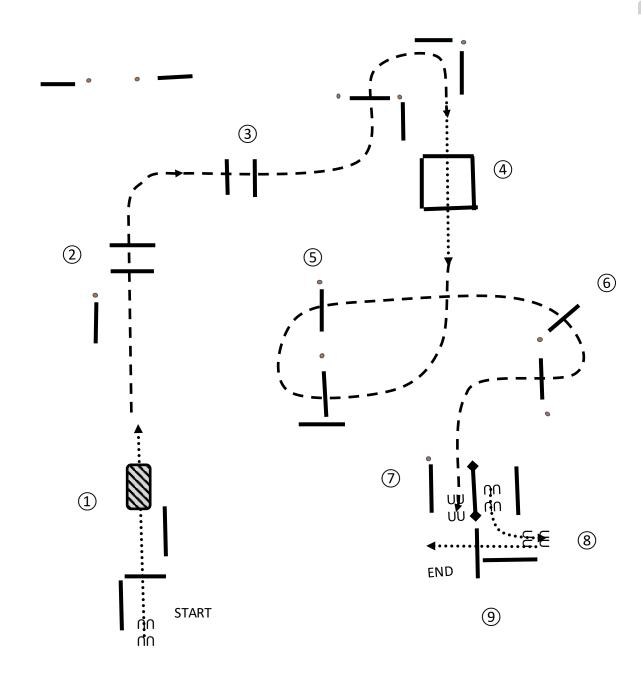
#6810 VWB TRAIL IN HAND



- 1 WALK OVER POLE BRIDGE
- 2 TROT OVERS
- 3 TROT OVERS
- 4 BREAK TO THE WALK OR STOP-WALK IN BOX- 360 RIGHT-WALK OVER POLE
- 5 SERPENTINE TROT OVERS TO GATE
- 6 STOP-LH GATE OPEN RIDE THROUGH CLOSE
- 7 BACK L INTO CHUTE
- 8 WALK OVER POLE TO END PATTERN

SATURDAY 21.9.2024

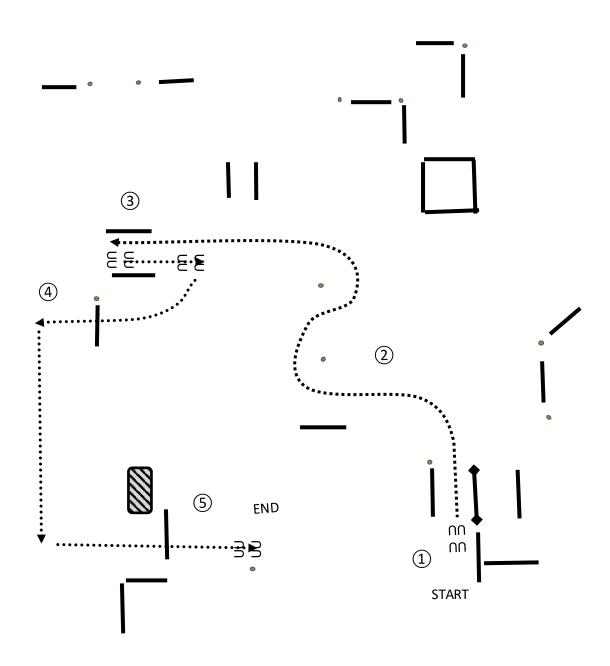
#9980 VWB WALK TROT OPEN TRAIL



- 1 WALK OVER POLE BRIDGE
- 2 TROT OVERS
- 3 TROT OVERS
- 4 BREAK TO THE WALK OR STOP-WALK OVERS
- 5 TROT OVERS
- 6 SERPENTINE TROT OVERS TO GATE-STOP
- 7 STOP-LH GATE OPEN RIDE THROUGH CLOSE
- 8 BACK LINTO CHUTE
- 9 WALK OVER POLE TO END PATTERN

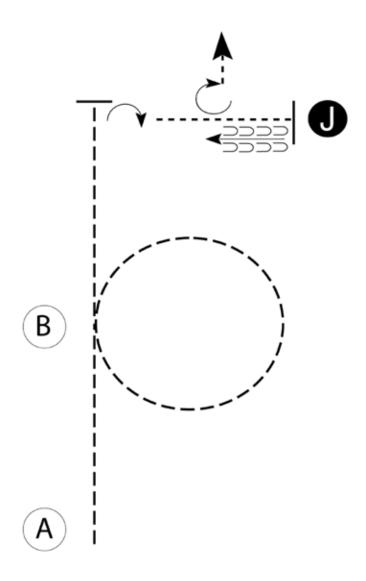
SATURDAY 21.9.2024

#5002 VWB LEAD LINE TRAIL



- 1 WALK PAST GATE
- 2 WALK SERPENTINE AROUND CONES
- 3 WALK INTO CHUTE STOP BACK OUT
- 4 WALK OVER
- 5 WALK OVER-STOP AT CONE-END OF PATTERN

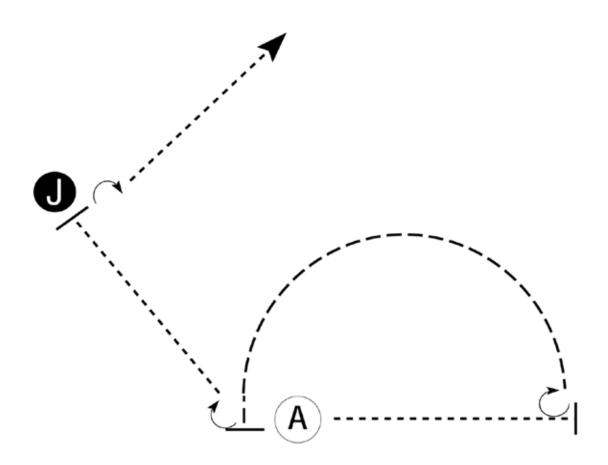
8127 VWB Novice Jugend Showmanship



- 1. Trot to B.
- 2. Circle to the right at the trot as shown.
- 3. Extended trot until even with judge.
- 4. Perform a 1/4 turn.
- 5. Walk to judge and set up.
- 6. When dismissed, back approximately one horse length.
- 7. Perform a 3/4 turn.
- 8. Walk straight away and proceed to line up b following the instruction of your ring steward.

ISPECTION WILL BE DONE IN LINE UP.

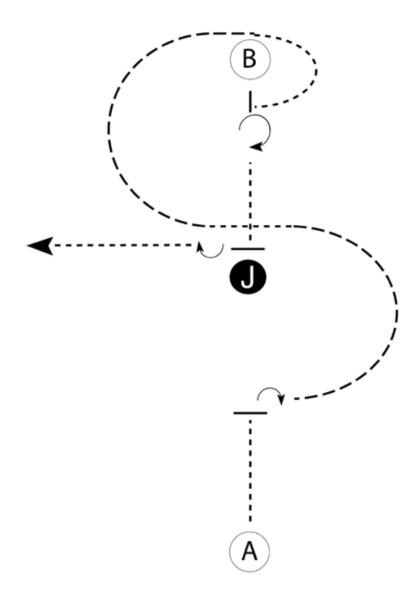
8128 VWB Jugend Showmanship 9120 VWB Einsteiger Showmanship



Be ready with your horse's tail to A.

- 1. When acknowledged, walk approximately 2 horse lengths.
- 2. Stop and perform a 270 degree turn.
- 3. Trot a half circle back to A.
- 4. Stop and perform a turn until you are straight in line with Judge.
- 5. Walk to judge. Stop and set up for inspection.
- 6. When dismissed, perform a 90 degree turn.
- 7. Walk straight away from judge.

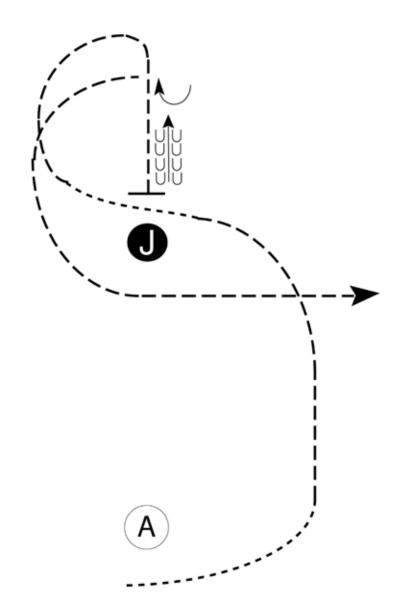
7120 VWB Amateur Showmanship



Be ready with your horse's tail to A.

- 1. Walk halfway to Judge.
- 2. Stop and perform a 1/4 turn.
- 3. Trot a half circle. Break to a walk before Judge and walk at least two horse lengths past Judge.
- 4. Trot a half circle to B then walk around B as shown.
- 5. Stop and perform a 3/4 turn and walk to Judge.
- 6. Stop and set up for inspection.
- 7. When dismissed, perform a 1/4 turn and walk straight away to exit.

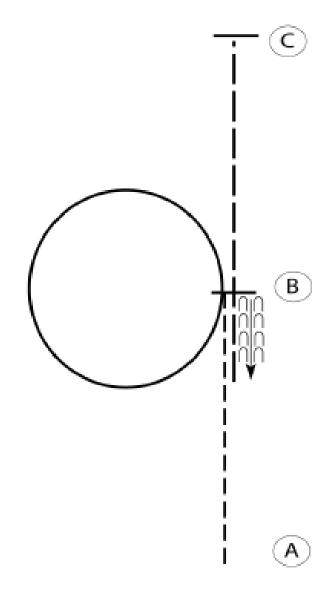
6120 VWB Offen Showmanship



Be ready at A.

- 1. Walk approximately 2 horse lengths from A.
- 2. Trot in a half circle until just before Judge.
- 3. Break to walk and walk past Judge.
- 4. Trot in a half circle and straight to Judge as shown.
- 5. Stop and set up for inspection.
- 6. When dismissed, back approximately one horse length.
- 7. Perform a 1/4 turn.
- 8. Trot in a half circle and to exit.

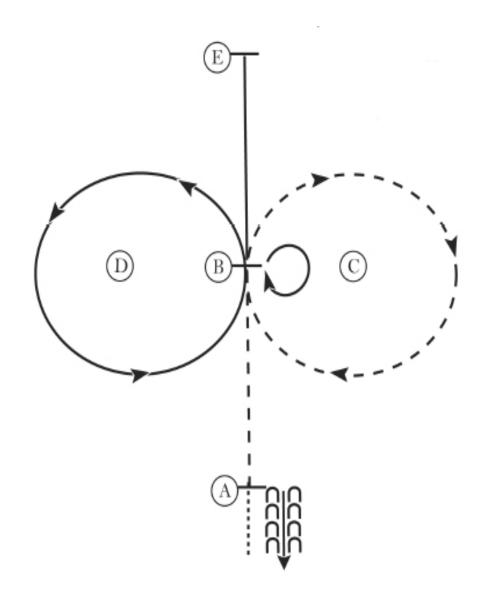
8407 VWB Novice Jugend Horsemanship



Be ready at A.

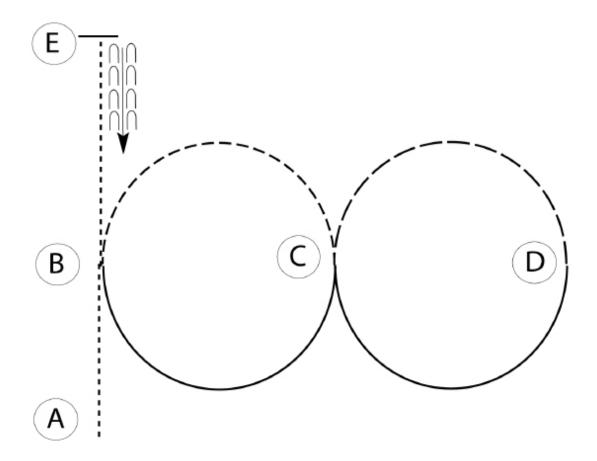
- 1. Jog from A to B.
- 2. Lope a circle to the left on the left lead.
- 3. Stop at B.
- 4. Back one horse length at B.
- 5. Extend the jog to C.
- 6. Stop at C.

8408 VWB Jugend Horsemanship



- 1. Walk to A.
- 2. At A stop and back 3 steps.
- 3. Jog A to B.
- 4. Stop at B and perform a 360 degree turn to the right.
- 5. Jog a circle to the right around C.
- 6. At B lope on the left lead, lope a circle to the left around D.
- 7. Continue the lope to E.
- 8. Stop at E.

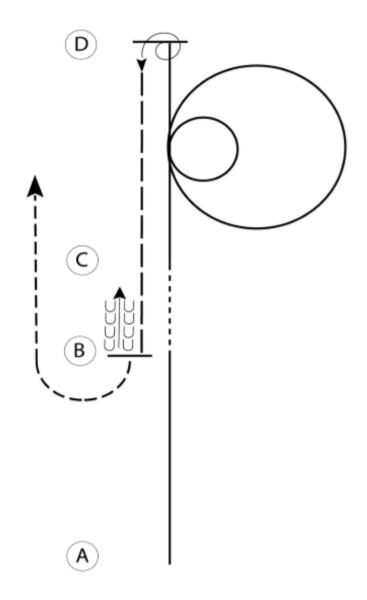
9400 VWB Einsteiger Horsemanship



Be ready at A.

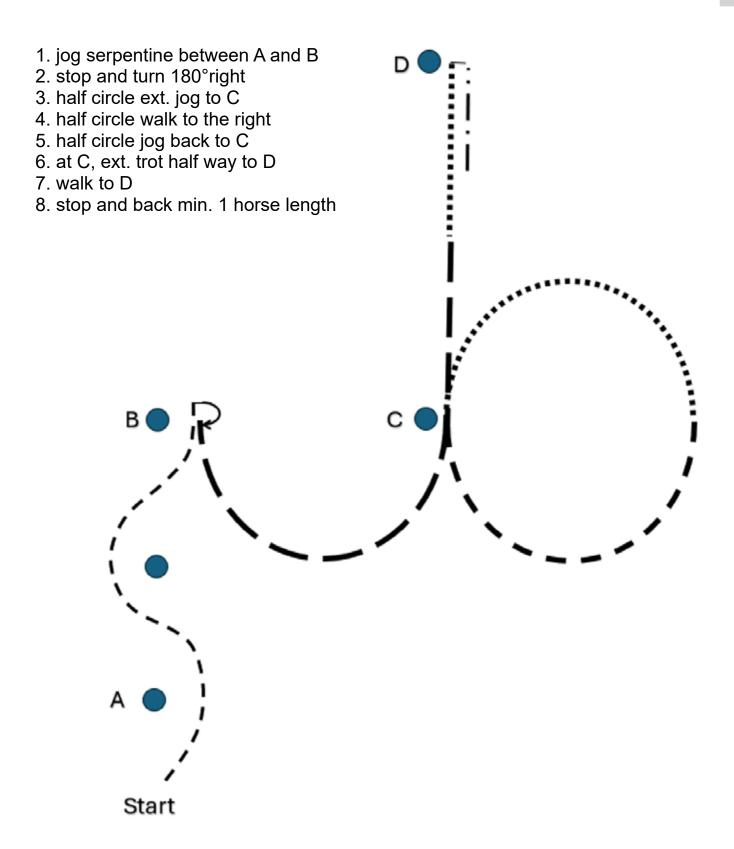
- 1. Walk A to B.
- 2. Jog a half circle to C.
- 3. Lope a half circle on the left lead to D.
- 4. Extend the jog in a half circle to C.
- 5. Lope a half circle on the right lead to B.
- 6. Walk to E.
- 7. Stop at E and back approximately one horse length.

7400 VWB Amateur Horsemanship



- 1. Lope left lead from A to B.
- 2. Walk from B to C.
- 3. Lope right lead at C.
- 4. Lope a large fast circle to the right.
- 5. Lope a small slow circle to the right.
- 6. At D stop and turn 1 1/2 times on the hindquarters to the left.
- 7. Extend the jog to B. At B stop and back to C.
- 8. Jog around B to the exit.

9940 Walk-Trot Horsemanship



9960 Walk-Trot Ranch Riding

